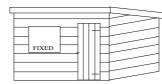
CLASSIC RANGE





ALL PRICES INCLUDE V.A.T.

ACTUAL SIZE IS METRIC (FLOOR APROX. IMPERIAL SIZE)

All cladding is now attached using stainless steel nails

size	base coat only	top coat spirit based	top coat sadolin super dec	erection	bearers + set out	base work
1.8X1.2 (6X4)	£697	+£145	+£200	+£160	+£40	+£390
2.1X1.5 (7X5)	£812	+£155	+£215	+£170	+£45	+£410
2.4X1.8 (8X6)	£958	+£175	+£225	+£180	+£55	+£415
3MX1.8 (10X6)	£1112	+£185	+£245	+£200	+£65	+£471
2.4X2.4 (8X8)	£1080	+£185	+£245	+£200	+£80	+£537
3MX2.4 (10X8)	£1317	+£205	+£280	+£220	+£80	+£550
3.6X2.4 (12X8)	£1456	+£215	+£310	+£240	+£110	+£654

FRAME SIZE WALLS 45mm X 35mm FRAME SIZE ROOF 70mm X 35mm

CLADDING SIZE shiplap ex 19 x 125MM finished @ 15mm thick

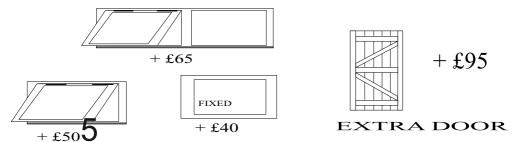
LOWEST EVE 1.8M HIGHEST EVE 2.2M

standard door 0.9m (3 ft) wide x 1.8 high

SUPPLIED WITH SINGLE DOOR AND 1 FIXED PERSPEX WINDOW AS STANDARD

MIN DELIVERY ON ALL BUILDINGS £50 FOR LOCAL ALL OTHER £POA

OPTIONAL EXTRAS



No double door options on classic range

ALL BUILDINGS PAPER LINING +15% 125MM EXTRA HEIGHT + 15%

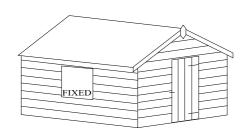
STIX & STONES

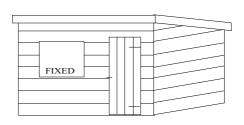
WE SPECIALISING IN BESPOKE GARDEN BUILDINGS

classic sheds

STIX & STONES MAIN ROAD ALRESFORD COLCHESTER ESSEX CO7 8DD EMAIL: info@stixandstones.co.uk WEBSITE: stixandstones.co.uk

2021 ISSUE No 5





ALL PRICES INCLUSIVE OF V.A.T.

TEL: 01206 826835

MON - FRI 8.30am-4.00pm SAT-8.00am-12.00 noon